

Catalog #: Project: Туре:

Date:

Notes:

4" acrobat LED Baffle Downlight - Warm Dimming

IC/CCEA New Construction Housing

Round or Square / Trimmed or Trimless



Wattage	ССТ	Delivered Lumens	Efficacy		
10W	1850 - 3000K	680lm	68lpw		
15W	1850 - 3000K	990lm	66lpw		
20W	1850 - 3000K	1280lm	64lpw		
Lumens will vary depending on CCT, optic & lens option					

Description

- Acrobat Air Tight IC/Chicago Plenum downlight delivers over 1250lm through a 4" aperture with four optical distributions. Delivered lumens are maintained in different ceiling thicknesses.
- · Drivers are accessible from below the ceiling.

LED Light Engine

Warm dimming LED technology provides the natural sensation of circadian rhythm.

Field Replaceable Dimming Driver

- Power factor > 0.9, 50/60Hz
- Multiple dimming drivers available
- Complies with IEEEC62.41 surge protection

Housing

18 gauge galvanized steel housing and junction box with 1/2" trade size knockouts. Includes universal butterfly brackets to accommodate C-Channel, adjustable bar hangers, and EMT. C-Channel is recommended for T-bar ceilings and must be ordered separately. Adjustable wood joist bar hangers are included. Max. ambient temperature: 104°F (40°C)

Ceiling Thickness

- Accommodates ceiling thickness from 1/2" to 2"
- Delivered lumens are maintained through entire range

Trim Style

- Die-cast aluminum baffle trim with powder coat finishes, consult factory for custom finishes
- Trimless mud plate and wood ceiling option available

Accessories Accommodates (2) accessories, a media holder is

required. Accessories are not compatible when used with lensed trim.

Emergency

Remote inverter operates for 90 minutes with remote test switch available, requires above ceiling access.

Listing/Warranty

LISTED

- Patent pending
- Five (5) year limited warranty
- UL listed to US and Canadian standards for damp locations
- UL listed to US and Canadian standards for wet locations when used with lens.
- Meets ASTM E283 standards



Housing Order Matrix (Example: A4-IC15S-R00-LCB-24)

Туре	Wattage	Driver		Aperture	Trim Style	Rev	Hanger Bar
A4-IC (IC/CP)	10 (10W) 15 (15W) 20 (20W)	L1 L2 L3 EL1 EL2	(ERP, Universal Dim, Triac/ELV/0-10V 10% 120-277V) (Lutron Hi-lume® 2-Wire 1% 120V) (Lutron EcoSystem® 5% 120-277V) (Lutron Hi-lume® Fade-to-Black 1% 120-277V) (eldoLED DALI 1% 120-277V) (eldoLED D.10V 1% 120-277V) (DMX 1% 120-277V) (DMX 1% 120-277V) (Remote Lutron Hi-lume® 2-Wire 1% 120V) (Remote ERP, Universal Dim, Triac/ELV/0-10V 10% 120-277V)	-R (Round) -S (Square)	(blank) (Flanged) TL (Trimless) WC (Wood Ceiling)	00	(blank) (Standard) - LCB-24 (24" C-Channel) - LCB-48 (48" C-Channel)

1. Forward and reverse phase dimming at 120V only All drivers are accessible from below the ceiling.

Trim Order Matrix (Example: A4-2RWH-WHWD30-NL-00)

Trim	Aperture	Reflector Finish	Flange Finish	LED Light Engine	Optic	Lens Type	Rev
A4-2	R (Round) S (Square)	WH (White) BL (Black) SA (Satin Aluminum) BZ (Bronze)	(blank) (Trimless / Wood Ceiling) -WH (White) -BL (Black) -SA (Satin Aluminum) -BZ (Bronze)	WD (Warm Dim)	10 (Spot) 30 (Narrow Flood) 50 (Flood) 80 (Wide Flood)	-NL (No Lens - damp location) -FR (Frosted - wet location) -MP (Solite - wet location) -CL (Clear - wet location)	-00

Accessories (Note: Media holder required) A4-MHLDR (Media Holder- required)

(Hex Louver)

(Solite Lens)

(Clear Lens)

(Linear Spread Lens)

(Frosted Lens)

Optics

A4-10-OPTIC (10° Spot) A4-30-OPTIC (30° Narrow Flood) A4-50-OPTIC (50° Flood) A4-80-OPTIC (80° Wide Flood)

Emergency

EM-1000	(25W	LED	Remote	Inverter)	
EM-1002	(10W	LED	Remote	Emergency	Driver
EM-1003	(35W	LED	Remote	Inverter)	
EM-1004	(50W	LED	Remote	Inverter)	

Spec-00172 Revised 04/27/2020

A4-HEX

A4-FR

A4-MP

A4-CL

A4-LS

14508 Nelson Ave. City of Industry, CA 91744 • tel: 626.336.4511 • fax: 626.330.4266 • www.csllighting.com ©2019 Creative Systems Lighting, A Division of Troy-CSL Lighting, Inc. All rights reserved. Subject to change without notice.

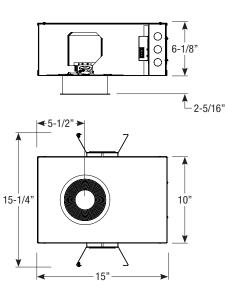


4" acrobat LED Baffle Downlight - Warm Dimming IC/CCEA New Construction Housing

Round or Square / Trimmed or Trimless

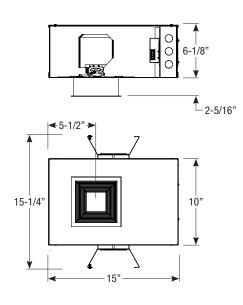
Catalog #:	
Project:	
Notes:	

Housing Dimensions



Round

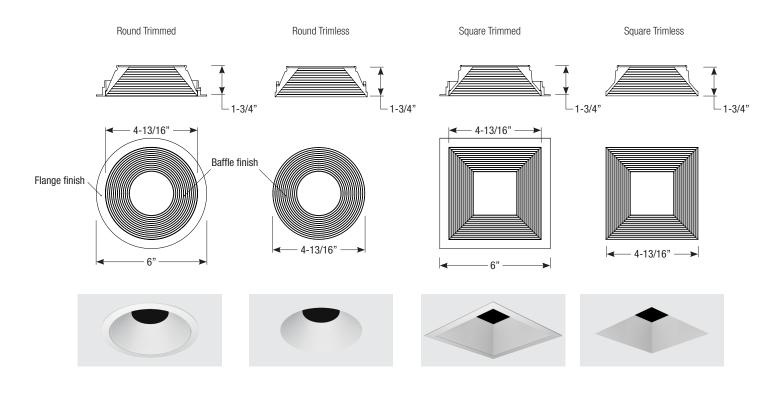
Ceiling Cut-out: 5-3/8" Ø



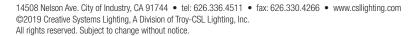
Square

Ceiling Cut-out: 5-3/8" x 5-3/8"

Trim Dimensions



Spec-00172 Revised 04/27/2020





Туре:

Date: